Lakeside living. More than just a view.



U






SOUTHERSE E

Imagine the scene: a beautiful new home beside Southmere Lake, in the midst of so much green and blue space you'll find it hard to believe you're still in London - yet just 11 minutes from Canary Wharf. Southmere. Far more than the eye can see.

LAKESHORE

SOUTHMERE





into Southmere Lake

Page 52

Waterside living

R A

ncluding revitalised Southmere Lake

Lakeside living

Page 52



LOCAL

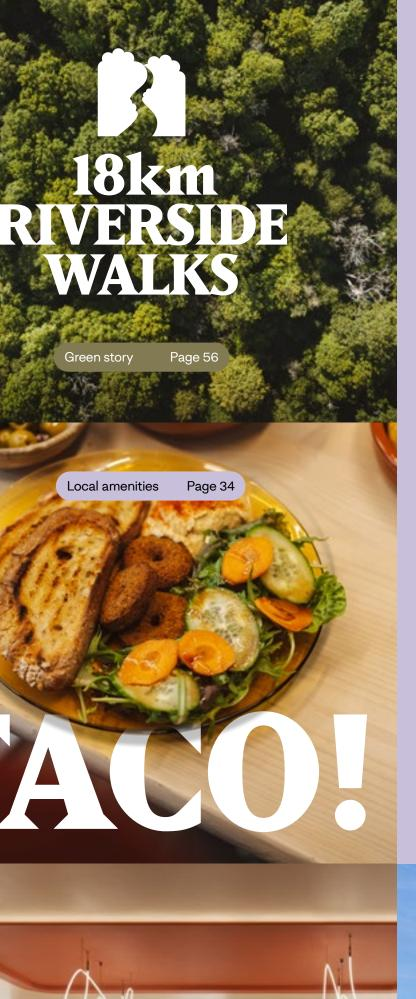
SCHOOL & WORLD-CLASS

**UNIVERSITIES** 

Phase Two

Page 36

SKY



ROOM



via the Elizabeth Line

Page 18 Connectivity

## LAKE

Phase Two Page 36





1	Southmere (Phase One)	5	В
2	Southmere Lake	6	
3	Southmere Park	7	:
4	Lakeside Centre	8	
-			

## SOUTHMERE

## 9 16 10 11 13 9 THAMESMEAD TM Enhanced aerial photo of Thamesmead area

13	Birchmere Lake & Park
14	Lombard Square
15	London City Airport
16	City of London

l Club	9	Retail Park / Town Centre
hases	10	Thamesmead Waterfront
rstore	11	Gallions Hill
'illage	12	The Reach

oating and Sailing Club Future Phases Sainsbury's Superstore Abbey Wood Village The Thamesmead Masterplan is a 30-year vision to realise Thamesmead's full potential and become London's new town. Investments across 200 acres will accommodate 20,000 new homes and welcome 100,000 residents.

Thamesmead Waterfront, on the banks of the River Thames. is Peabody's joint venture with Lendlease. This 100-hectare site has the potential to deliver up to 15,000 homes, thousands of jobs and a major park for London. There are also proposals to bring the Docklands Light Railway to Thamesmead.

## I FRANCIES I EVAND BRBRONI



## **SOUTHMERE PHASE ONE**

Fully complete in 2023, Southmere Phase One includes £2.5 million invested in improvements to Southmere Lake - bustling with a lively, wellestablished community. Southmere Phase 2 will continue this journey, to be a founding part of an ambitious regeneration story that will create a sustainable, sought-after new town in the capital.

Right  $\rightarrow$ 



Completed in 2019, The Reach was Peabody's first new, award-winning development in Thamesmead.

## REACH





## **LOMBARD SQUARE**

Peabody's partnership with Berkeley will include 1,913 new homes and a public park.

Above  $\uparrow$ 



Southmere's first phase is now complete and thriving, with a new public space, Cygnet Square, featuring The Nest Library, Community Space and more.

H

SOUTHMERE





## Home to over



by 2050

## Computer generated image is indicative only

in a lively, inclusiv nd areen communi

A

## É2.5m INVESTED INTO SOUTHMERE LAKE

Breathing new life Long known for its extensive green and blue spaces, Thamesmead's regeneration plan prioritises preserving and enhancing the area's natural and unique assets. This includes new walking and cycling routes, upgraded parks and improved access to the lakes and canals, creating a healthy, greener neighbourhood connected to nature.



## 20,000 HOMES

over the coming decades

## Better connected

Improved transport links are critical to the success of Thamesmead's transformation. The arrival of the Elizabeth Line at Abbey Wood, less than 10 minutes' walk from Southmere, provides a high-speed link to Canary Wharf, central London and beyond. Plans are also being explored for a potential DLR extension to Thamesmead.

## A thriving community

Peabody aims to reshape Thamesmead into a lively, inclusive and green community. This vision includes delivering 20,000 new homes over the coming decades, making Thamesmead one of London's largest housing-led regeneration projects. When completed in 2050, it will be a place that over 100,000 people call home.

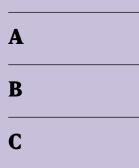
Peabody is taking a 'whole place approach' to Southmere, which means going beyond bricks and mortar to put culture at the heart of Thamesmead's future, building a true sense of community.


## The Thamesmead Festival

The annual Thamesmead Festival, run by residents, takes place on the shores of Southmere Lake each summer. Showcasing vibrant local talent, it was enjoyed by 8,500 visitors in 2024.

## Community-led culture

The Thamesmead Community Fund allows any resident to apply for a £2,000 grant to deliver community activities, while local radio station RTM.FM has over 40 residents broadcasting shows 24/7.





## Thamesmead Festival

Lakeside light show

Live festival radio show

## 40+ RESIDENT RADIO RADIO SHOWS

## JOURNESS YOU CAN

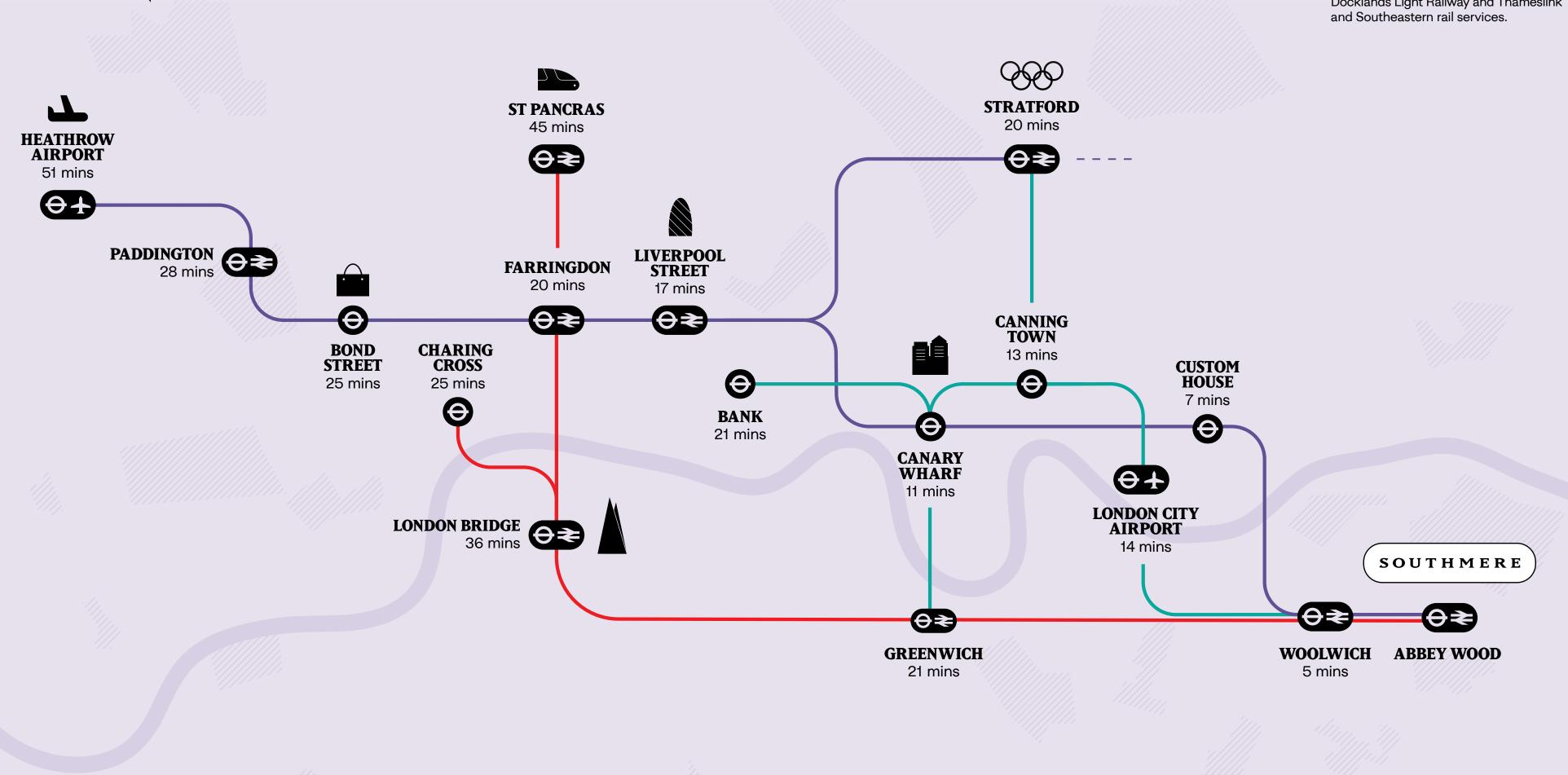


SOUTHMERE

# INTERVIEW INTERV

Southmere feels like a world away from the hustle and bustle of traditional urban living. Yet with the Elizabeth line whisking you to Canary Wharf in just 11 minutes, you can go from work to paddleboard or lakeside stroll in less time than you ever dreamed possible.

## THE CITY AND BEYOND CLOSER THAN EVER




SOUTHMERE



The arrival of the Elizabeth line at Abbey Wood has transformed Southmere's connections across London and beyond. There's also convenient access to the Docklands Light Railway and Thameslink and Southeastern rail services.











B

C

work in Canary Wharf every day Home to the UK's central business district and one of the world's leading financial centres, Canary Wharf offers so much more than a place to work.

With five malls, dozens of places to eat and drink, 16.5 acres of open space and the city's largest collection of outdoor art, a home in Southmere means you're just 11 minutes from one of London's most vibrant quarters.

A	Canary Wharf
B	Crossrail Place Roof Garden
C	Blank Street Coffee
D	The Park Pavilion, Canada Square







A	St. Paul's Cathedral
B	Selfridges, Oxford Street
С	National Theatre, Southbank

Abbey Wood station is less than 10 minutes' walk from Southmere, offering direct connections to an incredible range of destinations via the Elizabeth line and National Rail. Hop on the Elizabeth line for West End boutiques and world-class entertainment or commuting into the City, or take the Southeastern and Thameslink lines down to Kent for a weekend by the coast.



for West End boutiques and world-class entertainment.










Α	Borough Market
В	University of Greenwich
С	Bond Street shopping at Christmas
D	Houses of Parliament
E	Kings Cross Granary Square



## **25 MINS TO BOND STREET**

From Abbey Wood on the Elizabeth Line



## HORIZONS YOU CAN STRETCH FURTHER

In addition to a host of local primary and secondary schools, Southmere has convenient access to all of London's higher education institutions.

Local Schools:

## YARNTON WAY NURSERY

24 min walk / 6 min cycle

## WILLOW BANK PRIMARY SCHOOL

16 min walk / 4 min cycle

## PARKWAY PRIMARY ACADEMY

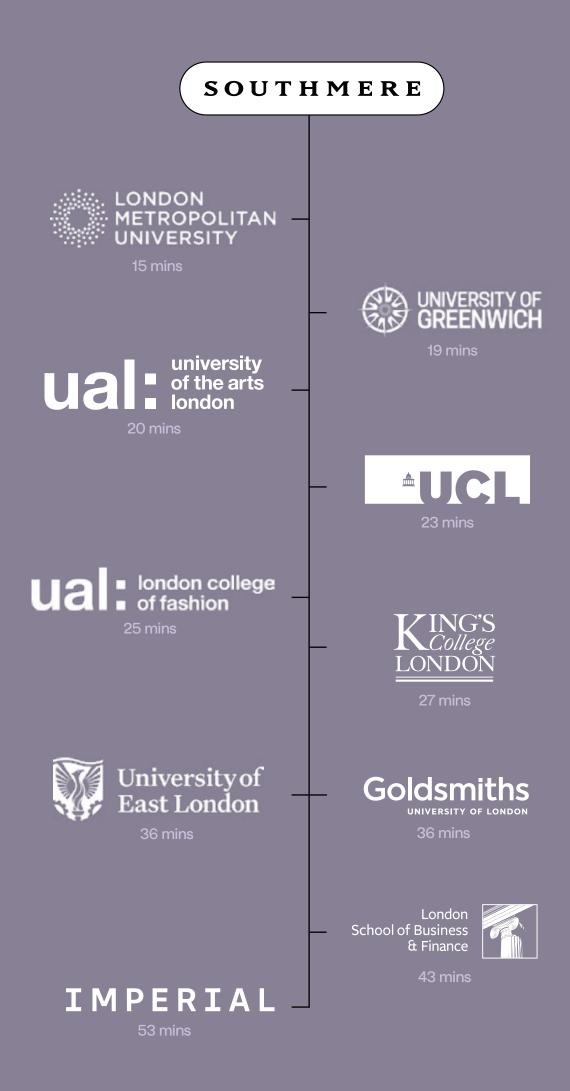
26 min walk / 6 min cycle

## **ST PAUL'S ACADEMY**

25 min walk / 6 min cycle

## HARRIS GARRARD ACADEMY

23 min walk / 6 min cycle



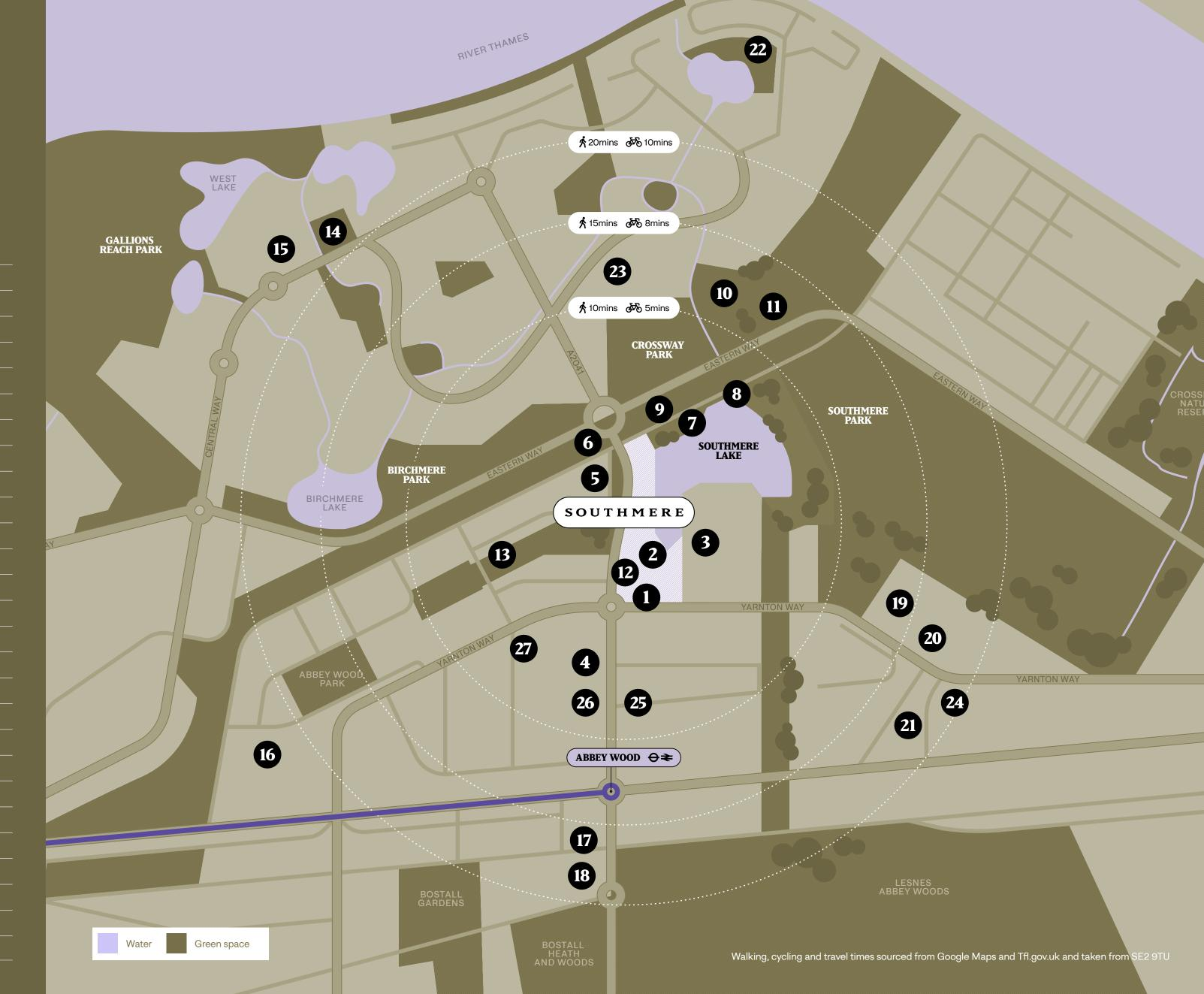
29



Views you can dive into. Waters you can glide across. Spaces you can make your own. Living at Southmere offers a unique blend of tranquil lakeside vibes, abundant green space and ultra-fast connections, located in a prime spot in Thamesmead - the site of south-east London's most exciting large-scale transformation.

## **GET OUT AND ABOUT CLOSER TO HOME**

1	Lakeside Health Centre
2	Nest Community & Library Building
3	Willow Bank Primary School
4	Sainsbury's Superstore
5	Thamesmead Gym
6	London College of Performing Arts
7	Lakeside Centre
8	Boating and Sailing Club
9	Ridgeway - cycling and walking footpath
10	Crossway Tennis Courts
11	Sporting Club Thamesmead
12	Thamesmead Arts & Culture Office (TACO!)
13	The Birchwood Pub
14	Thamesmead Leisure Centre
15	Retail Park (Aldi, Morrisons, Argos, Superdrug and more)
16	St Pauls Academy
17	Abbey Arms Pub
18	Abbey Wood Village shops and market
19	Harris Garrard Academy
20	Yarnton Way Nursery
21	Parkway Primary Academy
22	Thamesmead Ecology Study Area
23	Jubilee Primary School
24	Northwood Primary School
25	Pret A Manger
26	Post Office / Amazon counter / Mini Market
27	Lidl supermarket





In the second

## LAKESIDE CENTRE

A	TACO! coffee shop, bakery & deli
B	Cygnet Square
С	Convenient daily shopping
D	Nest Community Building & Library

The court office and SOUTHMERE

Introducing the new phase of homes at Southmere, set alongside revitalised Southmere Lake and promenade.

Designed to integrate harmoniously with the lakeside setting and leafy natural surroundings, elegant brickbuilt Lakeshore and Skyline buildings are linked by peaceful gardens and inviting play spaces. Most homes have lake views, and many offer dual aspects towards the lake or city skyline, or both.


For home ownership in South-East London, Southmere offers more than you ever imagined.





As a Southmere resident, you can expect more than just an impressive contemporary home in a stunning lakeside setting.

A 16-hour concierge service will be on hand to accept deliveries, hold keys and answer queries. Meet up with friends, connect with new neighbours or catch up on work in the stylish residents' lounge. There are also communal and private dedicated working spaces, including a bookable meeting room. And when it's time to unwind, watch a blockbuster or the big match in the snug cinema room.



**	
B	Co-working spaces
С	Entertainment room
D	Cinema room

A



## **COMMUNITY CONNECTIONS**

ted image is indicative only

0

С

41

# **INTERIO**

SOUTHMERE



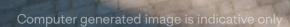


For a neighbourhood to take root and grow, it needs a wide range of amenities and a flourishing cultural scene. Add to this a well-established community, and you have a place where people love to live. In fact, what you have is Southmere. С

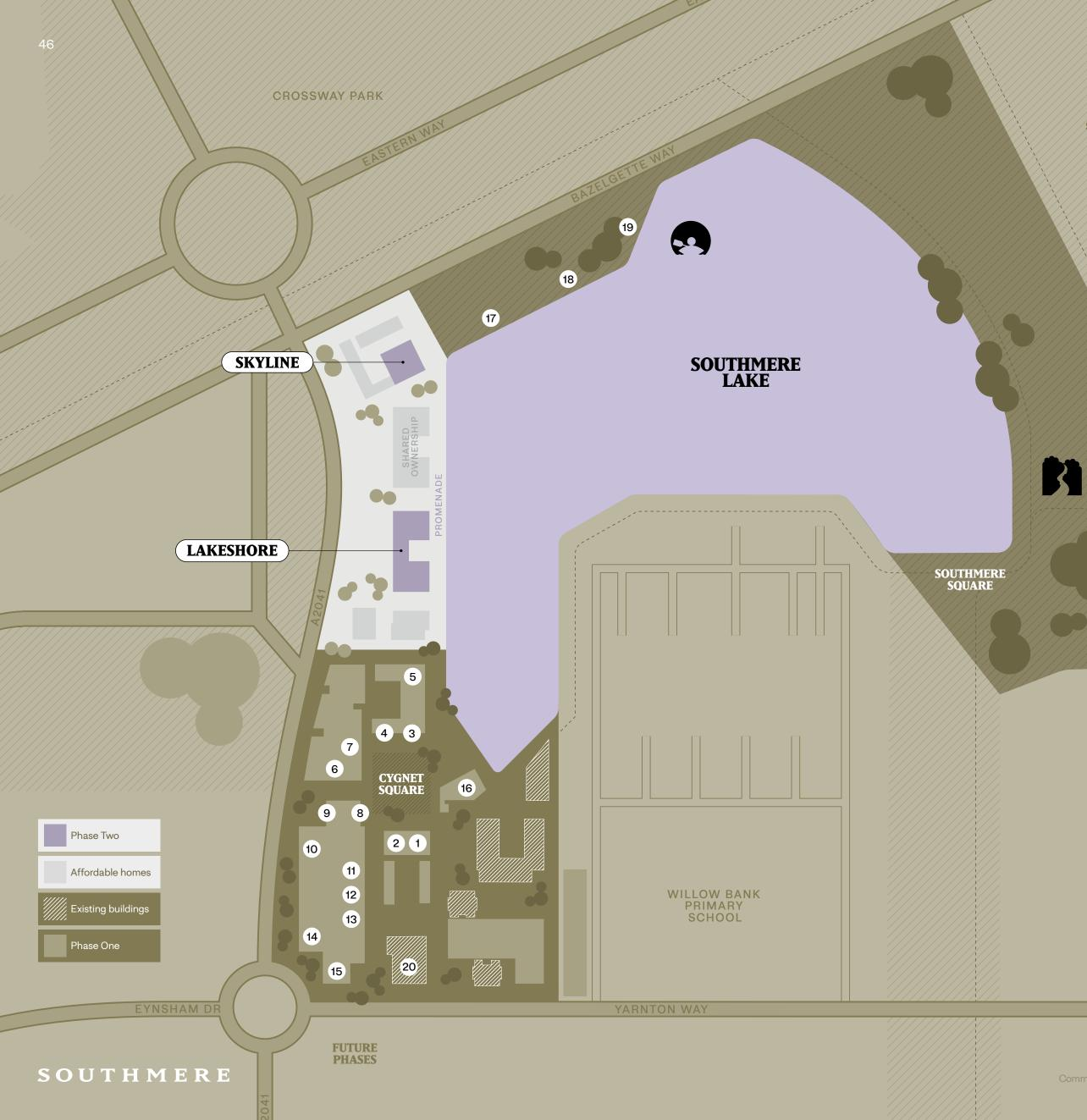
From picking up a morning latte to browsing the library shelves at The Nest, pop down to Southmere's inviting neighbourhood hub, Cygnet Square.

Taking a starring role in films, TV shows and fashion shoots over the years, Thamesmead's famous appearances in Stanley Kubrick's classic A Clockwork Orange is echoed in the orange colour scheme of the Lakeside Centre, transformed into a café, creche and creative workspaces for local artists. You'll also find TACO! (Thamesmead Arts and Culture Office) nearby, offering cutting-edge arts events, including a lively programme aimed at children.

## SOUTHMERE



A	Lakeside Centre
B	Wendy Carlos exhibition at TACO!
С	TACO! coffee shop, bakery & deli
D	Anytime Fitness on site
E	Outside seating on Cygnet Square
F	Future plans for Southmere Market



SOUTHMERE



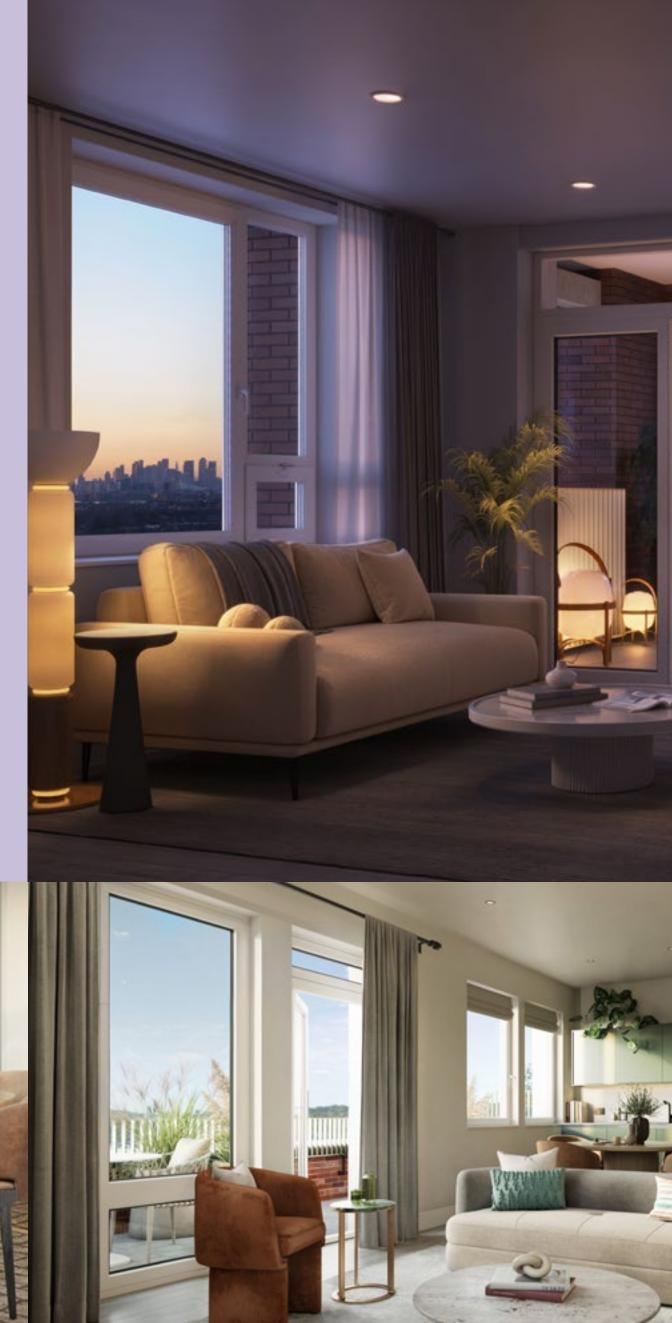
1	Thamesmead Arts & Culture Office (TACO!)
2	Medical / Health
3	Coffee Shop
4	Taproom and Microbrewery
5	Cycle Shop
6	Anytime Fitness
7	Bakery
8	Residents' Lounge, Co-working and Meeting Space & Cinema Snug Room
9	Concierge/Management Office
10	Brighter Futures Skills Hub
11	Hairdresser
12	Dry Cleaner
13	Pharmacy
14	Dentist
15	Co-Op Supermarket
16	The Nest Community & Library Building
17	The Link Outdoor Gym
18	Lakeside Centre (Restaurant, Event Space and Artist Studios)
19	Boating Club
20	Lakeside Health Centre

Site plan not to scale. Landscaping is indicative only. Commercial uses are subject to change





A 15 storey collection of 114 homes set at the north-west corner of Southmere Lake.




SOUTHMERE

Computer generated images are indicative only

51

A 7 storey collection of 78 homes set along the western edge of Southmere Lake.



Life at the water's edge in Southmere is a life immersed in nature, where you can be as active or serene as you desire. Offering more than double the amount of green space per person than the London average, Thamesmead is somewhere to relax, think and breathe.

## VISTAS YOU CAN PADDLE ACROSS

SOUTHMERE

After £2.5 million investment, revitalised Southmere Lake will include a new boating club and fishing platforms, giving you the chance to go sailing, kayaking or paddleboarding moments from your front door. For running, walking or simply hanging out in the fresh air, there's the equivalent of over 105 football pitches of green space.

Α	Southmere Boat Club
B	Getting ready to kayak
С	Discovering riverside walks
D	Paddleboarding on the lake



B



SOUTHMERE



## TAKE **A DIP**

at nearby Birchmere Lake, with regular organised swims.







You're also close to 18 kilometres of riverside walks, including the Green Chain Walk, and cycle routes on the Thames Path, tennis courts in Crossway Park and artificial and grass pitches at Sporting Club Thamesmead. Or take an invigorating dip at nearby Birchmere Lake, with regular organised swims.

## FIVE PUBLIC PARKS



including the beautiful nature reserves of Tump 53, Lesnes Abbey Woods and Crossness



SOUTHMERE

# ELAKES

including revitalised Southmere Lake

Lovell & Peabody: Creating Quality Homes and Thriving Communities

Together, Lovell and Peabody bring extensive expertise in development and regeneration, delivering high-quality homes and vibrant communities for the long term.




Lovell, part of Morgan Sindall Group plc, is a leading provider of partnership and open-market housing, with expertise in regeneration, affordable and build-to-rent homes, refurbishment, later living, and strategic land. Operating across England, Scotland, and Wales, Lovell delivers full residential solutions as both contractor and developer.





The first phase of Lovell's 1500-home regeneration project, features 445 new apartments and houses, carefully considered features and beautiful open spaces.



## **FISH ISLAND** VILLAGE WICK, E3

Peabody's vibrant and award-winning canalside community of 580 new homes, just moments from the Olympic Park. This thriving, cultural creative hub is a truly inspiring place with unique spaces to live and work.



## ✤ Peabody

Peabody, one of the UK's oldest and largest not-for-profit housing associations, manages over 108,000 homes for 220,000 residents across London and the Home Counties. With a strong focus on placemaking, regeneration, and community investment, Peabody provides quality affordable homes and services that help people flourish.



Every care has been taken in the preparation of this brochure. The details contained herein are for guidance only and should not be relied upon as exactly describing any of the particular material illustrated or written by any order under the Consumer Protection from Unfair Trading Regulations 2008. This information does not constitute a contract, part of a contract or warranty. The developer operates a programme of continuous product development. Features, internal and external, may vary from time to time and may differ from those shown in the brochure. Computer generated images and photography used within this brochure are indicative only. Southmere is a marketing name and may not form part of the postal address for these properties. Details are correct at time of going to print February 2025.

## SOUTHMERE HOMEOWNER STORIES

With Phase One fully completed in 2023, Southmere is growing into a vibrant community. A place people are proud to call home.

"It has become a fantastic place over the last few years and with the arrival of the Elizabeth Line it's a complete gamechanger."



Bobby & Farideh Freelance Journalist & Psychologist

"We wanted to be part of a friendly community and the new impressive facilities here coupled with the shared green and blue spaces."

THAMESMEAD



southmere.co.uk