

Imagine the scene: a beautiful new home beside Southmere Lake, in the midst of so much green and blue space you'll find it hard to believe you're still in London - yet just 11 minutes from Canary Wharf.

Welcome to Southmere in the heart of Thamesmead, south-east London's most exciting regeneration story.

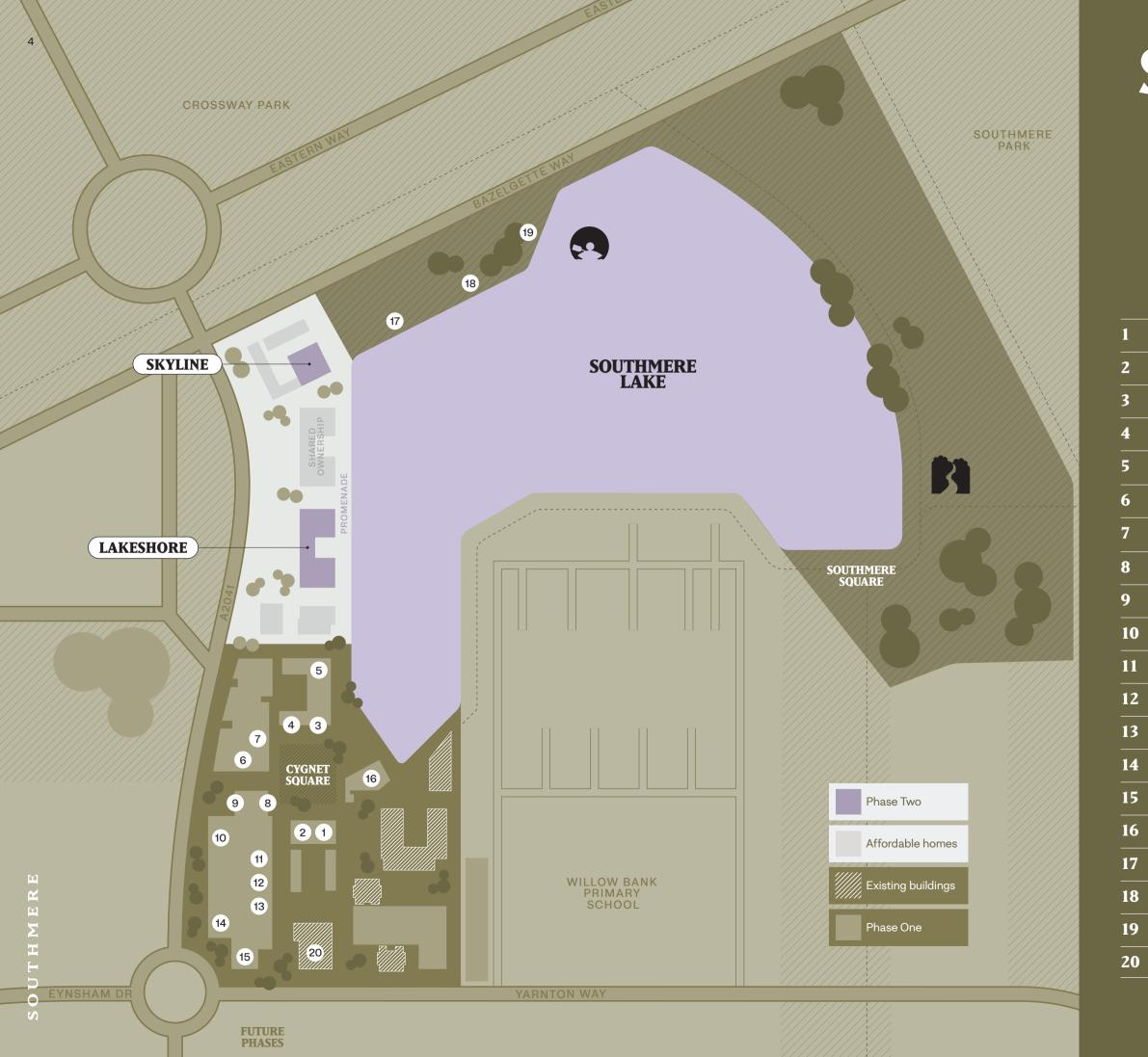
Introduction Development site plan Amenities Specification Floorplans

SOUTHMERE

Introducing Skyline, a collection of 114 homes with contemporary styling, set at the north-west corner of Southmere Lake. Most apartments have lake views, and all 2-bed apartments have dual aspect views towards the lake or city skyline, or both.



Computer generated image is indicative only



## **SITE PLAN**

Thamesmead Arts & Culture Office (TACO!)
Medical / Health
Coffee Shop
Taproom and Microbrewery
Cycle Shop
Anytime Fitness
Bakery
Residents' Lounge, Co-working and Meeting Space & Cinema Snug Room
Concierge/Management Office
Brighter Futures Skills Hub
Hairdresser
Dry Cleaner
Pharmacy
Dentist
Co-Op Supermarket
The Nest Community & Library Building
The Link Outdoor Gym
Lakeside Centre (Restaurant, Event Space and Artist Studios)
Boating Club
Lakeside Health Centre



setting and leafy natural surroundings, elegant brick-built Lakeshore and Skyline buildings are linked by peaceful gardens and inviting play spaces.

Computer generated image is indicative only





Computer generated image is indicative only

B

**C** 

As a Skyline resident, you'll enjoy access to a range of amenities, including a 16-hour concierge service and a stylish residents' lounge, where you can meet up with friends or catch up on work.

There are also communal and private dedicated working spaces, plus a bookable meeting room. And when it's time to unwind, watch a blockbuster or the big match in the snug cinema room.

A

A	Cinema room
B	Concierge and management office
С	Co-working and breakout space

Welcome to your very own Entertainment Room, exclusive to Skyline residents. This welcoming communal space offers a range of fun games and superb views across Southmere Lake.



Featuring a striking kitchen and living area, with large windows for maximum light and a spacious outdoor terrace, your new Skyline home is the perfect place to relax, work or entertain.







#### **KITCHEN**

black flush plate

and hand shower

and clear glass

Heated towel rail in matt black

**BEDROOM** 

(to main bedroom only)

Shower screen with matt black finish

Full height fitted wardrobes with light grey

hinged doors and brushed black handles

	•
Contemporary handleless Rok Misty Blue kitchen	600 x 60
Siemens integrated oven, microwave and induction hob	Contemp
Bosch extractor hood, integrated fridge/freezer and dishwasher*	Roca wh black flux
Stainless steel undermount sink with Hansgrohe matt black mixer tap	Hansgrol Hansgrol mixer inc
Bespoke cut full height tiled splashback	Interior d
Silestone 20mm composite worktop	worktop
in light grey Soft close drawers	Sliding sh white sho
LED feature lighting to wall units	Heated to
BATHROOM	<b>GE</b>
600 x 600mm blue porcelain wall tiles	Bosch wa utility cuj
Contemporary Roca white sanitaryware	Matt blac
Roca white soft close WC with matt	

#### BA

Hansgrohe matt black tap Interior designed vanity unit with Silestone apartment worktop and below shelving lighting Shaving socket within vanity unit

Hansgrohe matt black thermostatic bath/shower mixer including overhead skirtings throughout

Heating and water supplied by central plant and charged separately

Virgin, Open Reach and Hyperoptic data points to living room and main bedrooms

Terrestrial, Sky + and Sky Q TV connections available

Heat interface units located in hallway utility cupboards

\*Slimline dishwasher for 1 bedroom apartments

We are unable to accommodate any individual changes, additions or amendments to the specification, layout or plans to any individual home. Please note that it may not be possible to obtain the products as referred to in the specification; in such cases a similar alternative will be provided. Peabody reserves the right to make these changes as required.

#### **EN-SUITE**

00mm blue porcelain wall tiles

porary Roca white sanitaryware

nite soft close WC with matt ish plate

he matt black tap

he matt black Thermostatic shower cluding overhead and hand shower

designed vanity unit with Silestone and below shelving lighting

hower screen with classic ower tray

towel rail in matt black

#### NERAL

asher dryer located in hallway pboard

ck pull handles to utility cupboard

Tarkett Scandinavian Oak Light Grey flooring throughout

Underfloor heating throughout the

Dulux Emulsion Grey painted internal doors throughout

Square grooved architraves and

Single lever round matt black door handles for bedrooms, bathrooms and en-suites

#### **ELECTRICAL**

Recessed LED downlights throughout

Pendant light to utility cupboard

USB and USBC electrical sockets to kitchen, living area and bedroom

#### **SECURITY**/ **PEACE OF MIND**

Multi lock door with security chain and spy hole

Video entry phone system

Sprinkler system fitted throughout the apartment

Smoke and heat detectors

999-year lease

12-year NHBC warranty

2-year defect warranty

# SOUTHERE E

LAKESHORE

SOUTHMERI



Computer generated image is indicative only

## **BLOCK: A FLOOR: GROUND**








### BLOCK: A FLOOR: 01-04

<b>A02</b>	A-01-02 / A-01 A-02-02 / A-02 A-03-02 / A-03 A-04-02 / A-04	2-06 3-06	<b>A06</b>
Dining Living Kitchen Bedroom 1 Bedroom 2 Bathroom En-suite	4.20 x 2.21m 2.90 x 4.25m 2.46 x 2.86m 4.35 x 3.51m 4.35 x 3.27m 2.00 x 2.20m 1.45 x 2.00m	13' 9" x 7' 3" 9' 6" x 13' 11" 8' 0" x 9' 4" 14' 3" x 11' 6" 14' 3" x 10' 8" 6' 6" x 7' 2" 4' 9" x 6' 6"	Dining Living Kitchen Bedroom 2 Bathroom
Total internal area	76m <sup>2</sup>	815ft <sup>2</sup>	Total inter
Balcony	3.16 x 3.16m	10' 4" x 10' 4"	Balcony

<b>A03</b>	A-01-01 / A-01-04 / A-01-05 / A-01-08 A-02-01 / A-02-04 / A-02-05 / A-02-08 A-03-01 / A-03-04 / A-03-05 / A-03-08 A-04-01 / A-04-04 / A-04-05 / A-04-08	
Dining / Living / Kitchen Bedroom 1 Bathroom	3.23 x 6.74m 3.10 x 4.63m 1.98 x 2.20m	10' 7" x 22' 1" 10' 2" x 15' 2" 6' 6" x 7' 2"
Total internal area	51m <sup>2</sup>	554ft <sup>2</sup>
Balcony	2.82 x 1.81m	9' 3" x 5' 11"

A06	A-01-03 / A-01-07 A-02-03 / A-02-07 A-03-03 / A-03-07 A-04-03 / A-04-07		
	A-04-037 A-0-	-01	
Dining	4.10 x 2.21m	13' 5" x 7' 3"	
Living	2.90 x 4.25m	9' 6" x 13' 11"	
Kitchen	2.55 x 2.86m	8' 4" x 9' 4"	
Bedroom 1	3.90 x 3.70m	12' 9" x 12' 1"	
Bedroom 2	4.20 x 3.08m	13' 9" x 10' 1"	
Bathroom	2.65 x 2.20m	8' 8" x 7' 2"	
Total internal area	76m <sup>2</sup>	815ft <sup>2</sup>	
Balcony	3.16 x 3.16m	10' 4" x 10' 4"	




KEY:	D/L/K BD BR ES W U B	Dinning / Living / Kitchen Bedroom Bathroom En-suite Wardrobe Utility Balcony
0 1	2	5m

## **BLOCK: A FLOOR: 05**

<b>A03</b>	A-05-01 / A-05-04 / A-05-05 / A-05-08		
Dining / Living / Kitchen Bedroom 1 Bathroom	3.23 x 6.74m 3.10 x 4.63m 1.98 x 2.20m	10' 7" x 22' 1" 10' 2" x 15' 2" 6' 6" x 7' 2"	
Total internal area	51m²	554ft <sup>2</sup>	
Balcony	2.82 x 1.81m	9' 3" x 5' 11"	

<b>A06</b>	A-05-03 / A-05-07		
Dining	4.10 x 2.21m	13' 5" x 7' 3"	
Living	2.90 x 4.25m	9' 6" x 13' 11"	
Kitchen	2.55 x 2.86m	8' 4" x 9' 4"	
Bedroom 1	3.90 x 3.70m	12' 9" x 12' 1"	
Bedroom 2	4.20 x 3.08m	13' 9" x 10' 1"	
Bathroom	2.65 x 2.20m	8' 8" x 7' 2"	
Total internal area	76m²	815ft <sup>2</sup>	
Balcony	3.16 x 3.16m	10' 4" x 10' 4"	

<b>A04</b>	A-05-02 / A-05-06	
Dining / Living / Kitchen Bedroom 1 Bedroom 2 Bathroom	3.05 x 8.53m 3.48 x 3.51m 3.48 x 2.85m 2.00 x 2.20m	10' 0" x 28' 0" 11' 5" x 11' 6" 11' 5" x 9' 4" 6' 6" x 7' 2"
Total internal area	64m²	689ft <sup>2</sup>
Balcony	3.16 x 2.93 10'	4" x 9' 7"



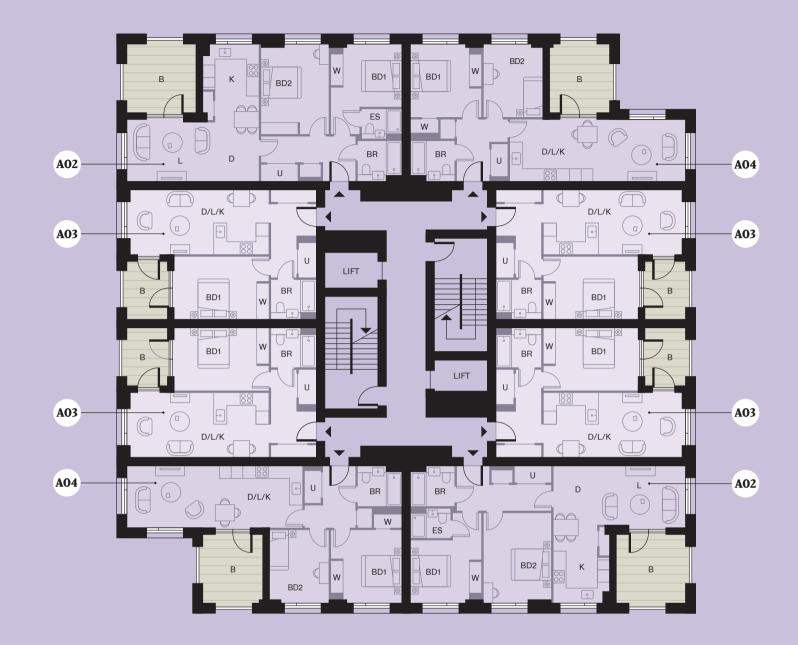
KEY:	D/L/K BD BR ES W U B	Dinning / Living / Kitchen Bedroom Bathroom En-suite Wardrobe Utility Balcony
0 1	2	5m

## BLOCK: A FLOOR: 06-08

<b>A02</b>	A-07-03 / A-07	A-06-03 / A-06-07 A-07-03 / A-07-07 A-08-03 / A-08-07	
Dining	4.20 x 2.21m	13' 9" x 7' 3"	
Living	2.90 x 4.25m	9' 6" x 13' 11"	
Kitchen	2.46 x 2.86m	8' 0" x 9' 4"	
Bedroom 1	4.35 x 3.51m	14' 3" x 11' 6"	
Bedroom 2	4.35 x 3.27m	14' 3" x 10' 8"	
Bathroom	2.00 x 2.20m	6' 6" x 7' 2"	
En-suite	1.45 x 2.00m	4'9" x 6' 6"	
Total internal area	76m <sup>2</sup>	815ft <sup>2</sup>	
Balcony	3.16 x 3.16m	10' 4" x 10' 4"	

<b>A04</b>	A-06-02 / A-06-06 A-07-02 /A-07-06 A-08-02 / A-08-06	
Dining / Living / Kitchen Bedroom 1 Bedroom 2 Bathroom	3.05 x 8.53m 3.48 x 3.51m 3.48 x 2.85m 2.00 x 2.20m	10' 0" x 28' 0" 11' 5" x 11' 6" 11' 5" x 9' 4" 6' 6" x 7' 2"
Total internal area	64m²	689ft <sup>2</sup>
Balcony	3.16 x 2.93 10'	4" x 9' 7"

<b>A03</b>	A-06-01 / A-06-04 / A-06-05 / A-06-08 A-07-01 / A-07-04 / A-07-05 / A-07-08 A-08-01 / A-08-04 / A-08-05 / A-08-08	
Dining / Living / Kitchen Bedroom 1 Bathroom	3.23 x 6.74m 3.10 x 4.63m 1.98 x 2.20m	10' 7" x 22' 1" 10' 2" x 15' 2" 6' 6" x 7' 2"
Total internal area	51m <sup>2</sup>	554ft <sup>2</sup>
Balcony	2.82 x 1.81m	9' 3" x 5' 11"

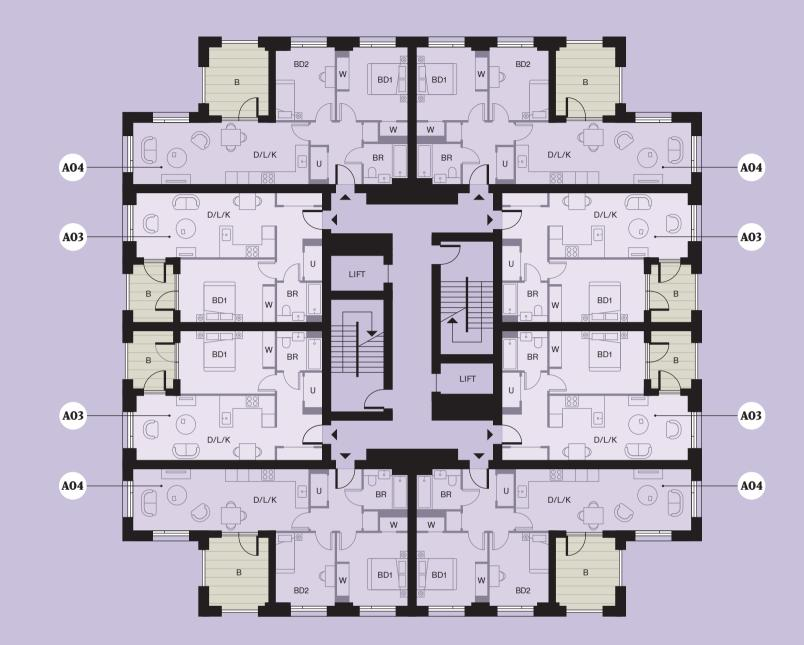


KEY:	D/L/K BD BR ES W U	Dinning / Living / Kitchen Bedroom Bathroom En-suite Wardrobe Utility
0 1	B 2	Balcony 5m

## BLOCK: A FLOOR: 09–12

<b>A03</b>	A-09-01 / A-09-04 / A-09-05 / A-09-08 A-10-01 / A-10-04 / A-10-05 / A-10-08 A-11-01 / A-11-04 / A-11-05 / A-11-08 A-12-01 / A-12-04 / A-12-05 / A-12-08	
Dining / Living / Kitchen Bedroom 1 Bathroom	3.23 x 6.74m 3.10 x 4.63m 1.98 x 2.20m	10' 7" x 22' 1" 10' 2" x 15' 2" 6' 6" x 7' 2"
Total internal area	51m <sup>2</sup>	554ft <sup>2</sup>
Balcony	2.82 x 1.81m	9' 3" x 5' 11"

<b>A04</b>	A-09-02 / A-09-03 / A-09-06 / A-09-07 A-10-02 / A-10-03 / A-10-06 / A-10-07 A-11-02 / A-11-03 / A-11-06 / A-11-07 A-12-02 / A-12-03 / A-12-06 / A-12-07	
Dining / Living / Kitchen Bedroom 1 Bedroom 2 Bathroom	3.05 x 8.53m 3.48 x 3.51m 3.48 x 2.85m 2.00 x 2.20m	10' 0" x 28' 0" 11' 5" x 11' 6" 11' 5" x 9' 4" 6' 6" x 7' 2"
Total internal area	64m²	689ft <sup>2</sup>
Balcony	3.16 x 2.93 10'	4" x 9' 7"




KEY:	D/L/K	Dinning / Living / Kitchen
	BD	Bedroom
	BR	Bathroom
	ES	En-suite
	W	Wardrobe
	U	Utility
	В	Balcony
0 1	2	5m

## **BLOCK: A FLOOR: 13**

<b>A03</b>	A-13-01 / A-13-03 / A-13-04 /A-13-06	
Dining / Living / Kitchen Bedroom 1 Bathroom	3.23 x 6.74m 3.10 x 4.63m 1.98 x 2.20m	10' 7" x 22' 1" 10' 2" x 15' 2" 6' 6" x 7' 2"
Total internal area	51m <sup>2</sup>	554ft <sup>2</sup>
Balcony	2.82 x 1.81m	9' 3" x 5' 11"

<b>A07</b>	A-13-02 / A-13-	-05
Dining / Kitchen	3.49 x 3.22m	11' 5" x 10' 6"
Living	3.16 x 5.40m	10' 4" x 17' 8"
Bedroom 1	4.50 x 3.25m	14' 9" x 10' 8"
Bedroom 2	3.33 x 3.57m	10' 11" x 11' 8"
Bathroom	2.00 x 2.20m	6' 6" x 7' 2"
En-suite	1.45 x 2.00m	4' 9" x 6' 6"
Total internal area	77m <sup>2</sup>	825ft <sup>2</sup>
Balcony 1*	3.05 x 3.15m	10' 0" x 10' 4"
Balcony 2*	3.60 x 2.82m	11' 9" x 9' 3"
Balcony 3*	2.82 x 6.49m	9' 3" x 21' 3





#### \*One continuous balcony

KEY:	D/L/K	Dinning / Living / Kitchen
	BD	Bedroom
	BR	Bathroom
	ES	En-suite
	W	Wardrobe
	U	Utility
	В	Balcony
0 1	2	5m

### BLOCK: A FLOOR: 14–15

<b>A03</b>	A-14-01 / A-14-03 / A-14-04 / A-14-06 A-15-01 / A-15-03 / A-15-04 / A-15-06	
Dining / Living / Kitchen Bedroom 1	3.23 x 6.74m 3.10 x 4.63m	10' 7" x 22' 1" 10' 2" x 15' 2"
Total internal area	51m <sup>2</sup>	554ft <sup>2</sup>
Balcony	2.82 x 1.81m	9' 3" x 5' 11"

<b>A05</b>	A-14-02 / A-14-05 A-15-02 / A-15-05	
Dining / Kitchen	3.49 x 3.22m	11' 5" x 10' 6"
Living	3.16 x 5.40m	10' 4" x 17' 8"
Bedroom 1	4.50 x 3.25m	14' 9" x 10' 8"
Bedroom 2	3.33 x 3.57m	10' 11" x 11' 8"
Bathroom	2.00 x 2.20m	6' 6" x 7' 2"
En-suite	1.45 x 2.00m	4' 9" x 6' 6"
Total internal area	77m <sup>2</sup>	825ft <sup>2</sup>
Balcony	3.05 x 2.60m	10' 0" x 8' 6"



KEY:	D/L/K	Dinning / Living / Kitchen
	BD	Bedroom
	BR	Bathroom
	ES	En-suite
	W	Wardrobe
	U	Utility
	В	Balcony
0 1	2	5m

## DISCOVER MORE THAN JUST A VIEW AT SOUTHMERE

southmere.co.uk



southmere.co.uk